## PeopleSoft V9.1

**Originating a Termination Transaction** 







From the PAWS Employee Portal (<u>https://paws.augusta.edu</u>), select the "All Apps" icon from the Quick Access Bar.

**†** 🕜



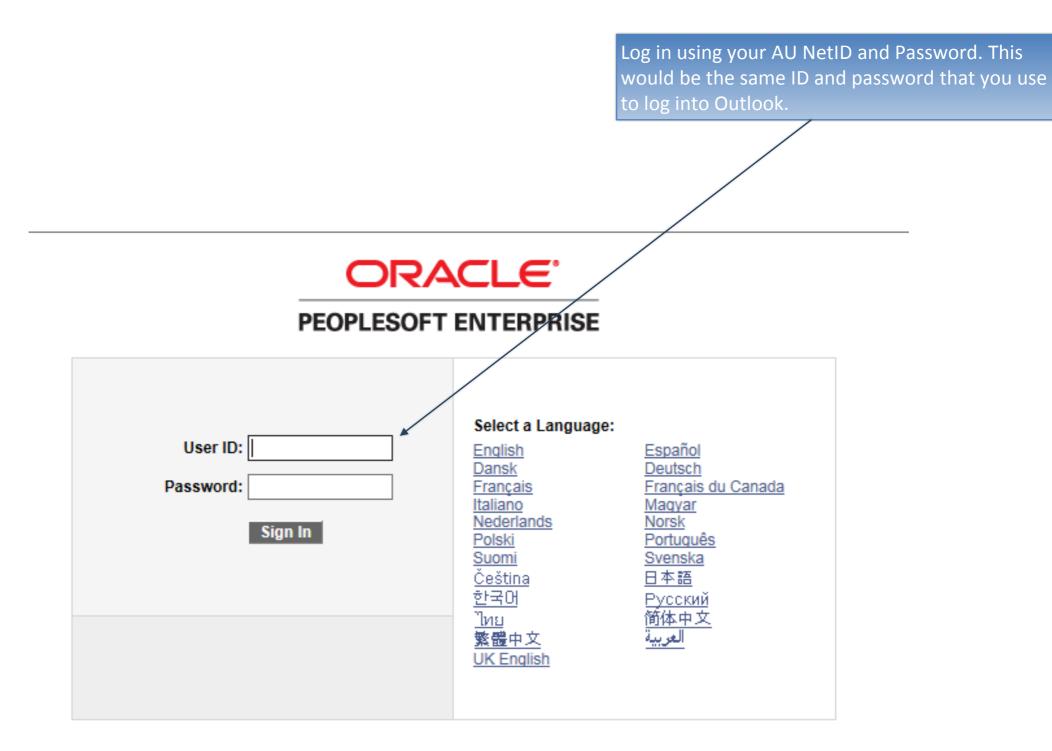




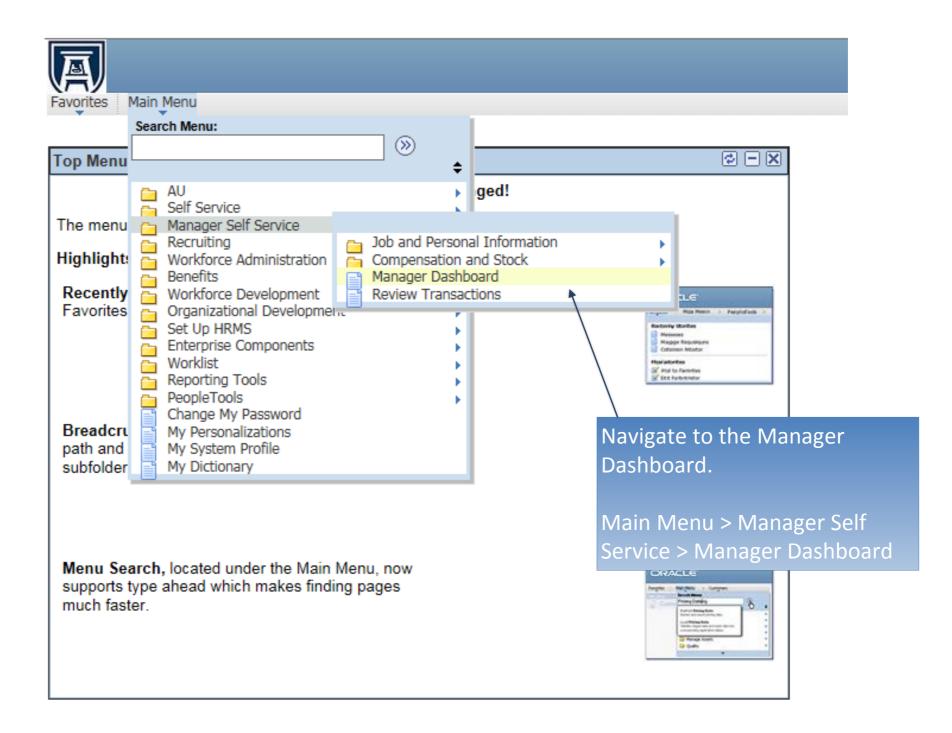
From the PAWS Employee Portal ALL Apps page, select PeopleSoft HRMS link. 📅 🕐 🛛 Sign In

link. Q 2 Leadership Apps & Tools **Events** Policies Need Help? Departments News PAWS > pub > Apps\_Tools Marketon 12 2 Street rep Action Congr mark PeopleFinder is on the home page of PAWS Model Lity To Day and Name Lond Name Health System Applications University Applications Enterprise Applications Ambulatory Dashboard ACGME Resident Case log Augusta University Brand Information Campus/USAMobility Paging Box (University wide) Attendance Tracking Crystal Enterprise Complete Annual Training & Compliance Attending Finder Crystal Reports Compliance Assist CarpoolConnections Echo360 (faculty use only) Conflicts of Interest Disclosure CDM Reference Effort Funding Profile Curriculog CDM Request Form eSproute (must use VPN or Ctrix Cyber Anatomy CERMe when off campus) Cyber Science 3D CIS Issue Log GoVIEW (CERM\_PNUR) Desire2Learn GRU Alert Faculty List Online Citrix Portal Access Health eShop Greenblatt & Reese Libraries Citrix2 Portal Access (general site) JagCard HIPAA Disclosure Log Employment Opportunities JagStore HR Employee Information EP3 (Employee Patient Parking) (submit course materials) Outlook 365 Web Access Faculty List Online Policy Management System (Policy Tech) Lockshop MC Catering & Floor Stock Ordering OnCore Data Portal and Terrace Cafe Menu one45 Room and Event Scheduling PACT Security Authority (SA) Request for NetID GRMC Employee Self Service PeopleSoft Financials Security Authority Request for Application Access GRMC On Call (was MCG OnCall) PeopleSoft HRMS Submit a request to IT **GRMC OnCall Manual** Who is MY SA? Pounce GRMC Paging Pulse Workforce LEARN Online HIPAA Disclosure Log SoftServ The links below are for systems Informed Consent Forms Sponsored Programs that are NO LONGER USED.







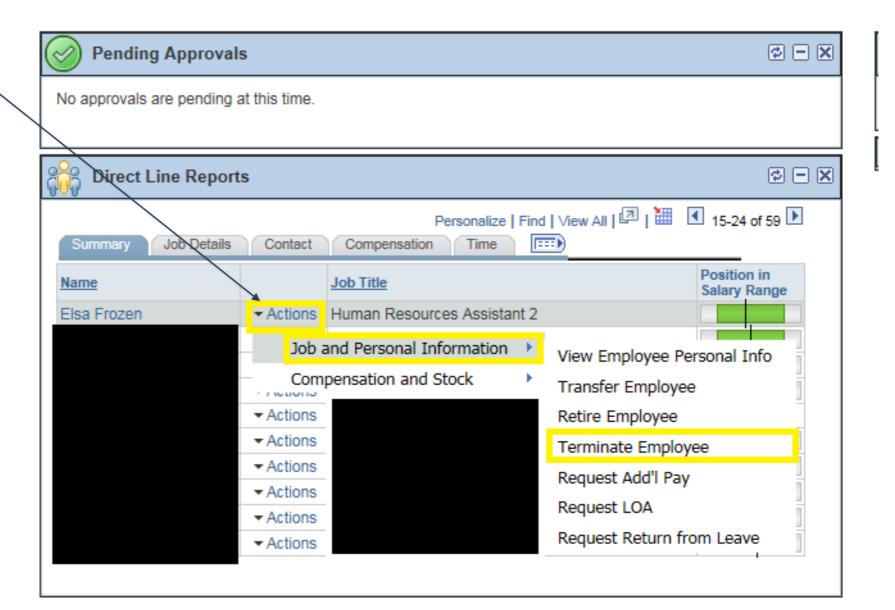




Select the "Actions" down arrow next to the employee's name and then:

Job and Personal Information > Terminate Employee





Favorites Main Menu



Enter the effective date of the termination. Note: The termination date will be the first day that the employee is not longer employed by AU.

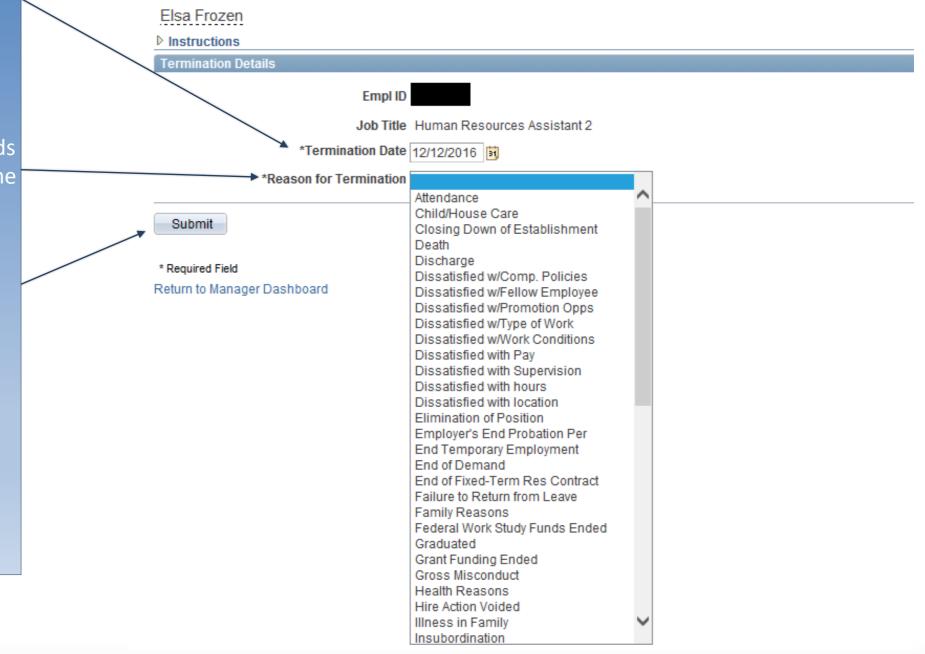
Select the 'Reason for Termination" that corresponds with the reason provided in the employees termination documentation.

Select "Submit".

Termination documentation should be forwarded to Benefits/Data Management.

Questions regarding the termination reason should be directed to the Director of Employee Relations. Favorites Main Menu

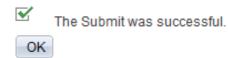
## **Terminate Employee**







## Terminate Employee Submit Confirmation



You have successfully submitted a Termination Transaction

